Dictation

Part I: Rhythm

Developing Aural-Oral Translation Skills

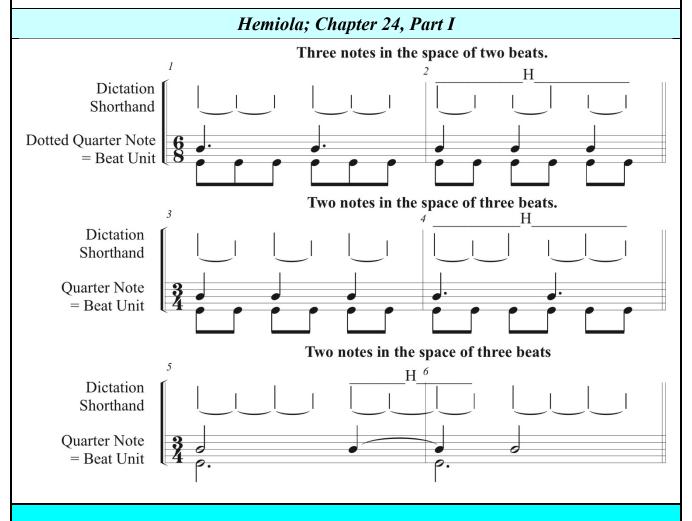
Practice chanting and naming patterns (Section 24.3) using the three-step process with your instructor or student partner, or individually via the MP3 files of the rhythm patterns for Part I, Chapter 24 located on the companion website.

Rhythm Shorthand Procedure

Write with one hand and quietly patsch/tap the beat with the other hand. Following the down—up motion of each beat can be an aid in determining the rhythm. Isolate each beat and mark the appropriate shorthand. If the rhythm on a particular beat or two cannot be determined, continue to move forward focusing on the ensuing beats. On the second playing, readdress the missing beats. Make any necessary adjustments during the third playing and then transcribe the rhythm shorthand into notation.

Rhythm Shorthand


Suggested shorthand hemiola symbols for Part I, Chapter 24 are illustrated below.




Superduplet, Supertriplet; Chapter 24, Part I

Rhythm Shorthand

Suggested shorthand symbols for superduplets and supertriplets are illustrated below.



A. Rhythm Shorthand Templates — Chapter 24, Part I



		R	Rhv	thm	Short	hand	Τοι	nnlat	05 —	Cho	ınt <i>e</i> i	r 24	Part	I			
		Д,	Kny	triri	Short	riaria	101	пріш		Спи	pier	27, 1	Lurt.	L			
Short Hand	1.								2.								
Notation	4								2								+
Short Hand	3.								4.								ī
Notation	2							$\frac{1}{4}$									
Short Hand	5.							Ī	ΤĪ	Ĩ				1			
Notation	3		1	1	'	'		1	'	, I		1	<u> </u>	'		ı	
	4																
Short Hand	6.																
Notation	3																+
Short Hand	7.	Ī			ΙĪ				П		Ī	ĺ					
Notation	4																
Short Hand	8.	I							11		1						
Notation	4								<u>'</u>				'				
Short Hand	9.	Ī	I		i I		I	ĺ	ΪĪ	Ī	I	ĺ	į Į		Ī		
Notation	4	<u>'</u>	1					ı,	l	<u>'</u>		<u> </u>	'		<u>'</u>		
	4																
Short Hand	10.								Π								
Notation	4																

As your skills improve, gradually increase the length of each dictation exercise. All or part of each reading exercise in Chapter 24 as well as the additional reading exercises available on the companion website can be used for dictation.